

- Operation of easyTouch user interface:
 - 10" TFT HiRes glass touch display (capacitive)
 - Smooth-action, quick-reacting scrolling function
- Natural Smart Climate[™] (ACS+) 0
- Climate Management
- Natural Smart ClimateTM (ACS+), HumidityPro, Crisp&Tasty Quality Management
- Airflow Management, BakePro, Multi-point core temperature probe, Preheat and cool down function
- Production Management
 - Automatic cooking with Press&Go with up to 399 profiles
 - Integrated cookbook with 7 different categories
 - TrayTimer load management for different products at the 0 same time (manual mode)
 - TrayView Load management for automatic cooking of different products using Press&Go
 - Favorites management
 - HACCP data storage
 - USB port
 - ecoCooking energy-save function
 - LT cooking (low-temperature cooking) / Delta-T cooking
 - Cook&Hold cook and hold in one process 0
 - 0 Auto Start
 - 0 Regenerate+ - flexible multi-mode rethermalization function with preselect

- profiles
- **Cleaning Scheduler**
- FilterCare Interface
- HygieniCare:
 - Hygienic Steam Function
 - Hygienic Handles
- SteamDisinfect 0
- Design:
 - Unit door with safety latch, sure-shut function, venting position
 - Steam generation by means of a boiler
 - Adjustable appliance feet, from 100 mm to 125 mm
 - 0 Multi-point core temperature probe
 - 0 Integrated recoil hand shower



CE



Options

Accessories

Convotherm 4 deluxe

easyTouch



- 12.20
 12.5bolyos CN 2
- Electric
- 12 Shelves GN 2/1
- Boiler
- Disappearing door

Key features

- Natural Smart Climate[™] (ACS+) cooking methods: Steam, Combisteam, Convection
- Natural Smart Climate™ (ACS+) with extra functions:
 - Crisp&Tasty 5 moisture-removal settings
 - BakePro 5 levels of traditional baking
 - HumidityPro 5 humidity settings
 - Controllable fan 5 speed settings
- easyTouch 10" TFT HiRes glass touch display (capacitive)
- ConvoClean+ fully automatic cleaning system with eco, regular and express modes – with optional single-dose dispensing
- HygieniCare
- WiFi and Ethernet interface (LAN)
- USB port integrated in the control panel
- TriColor indicator ring indicates the current operating status
- Steam generated by high-performance boiler outside the oven cavity
- Disappearing door: more space and greater safety at work (optionally available for an extra charge)

Options

- Disappearing door more space and greater safety at work
- ConvoGrill with grease management function (on request)
- Steam and vapour removal built-in condensation module (on request)
- Marine version (see separate datasheet)
- Prison version
- Available in various voltages
- Sous-vide probe, external connection
- Core temperature probe, external connection

Accessories

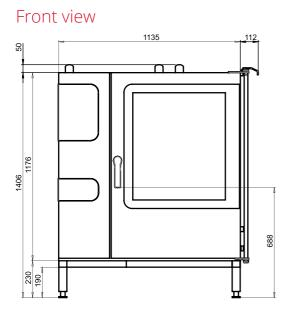
- Production Management: kitchenconnect® (WiFi/LAN), network solution from Welbilt for updating and monitoring appliances from anywhere
- ConvoVent 4 condensation hood with grease filter
- ConvoVent 4+ condensation hood with grease and odour filter
- Signal tower external operating-state indicator
- Banquet system (optionally as a package or individually): Plate loading trolley, loading trolley, thermal cover
- Care products for the ConvoClean+ fully automatic cleaning system (multiple and single-measure dispensing)



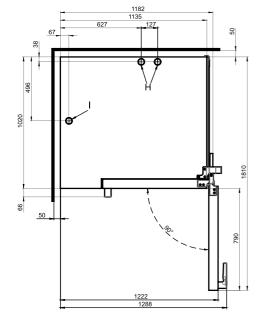
Dimensions

Weights

Views



View from above with wall clearances

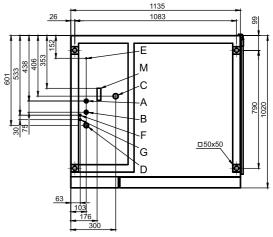


Installation instructions

Absolute tilt of unit in operation*	max. 2° (3.5%)
Clearance from heat sources	min. 500 mm
Recommended clearance for service, left side of unit	min. 500 mm

* Adjustable feet included as standard.

Connection points



- A Water connection (for boiler)
- B Water connection (for cleaning, recoil hand shower)
- C Drain connection DN 50
- D Electrical connection
- E Equipotential bonding
- F Rinse-aid connection
- G Cleaning-agent connection
- H Air vent Ø 50 mm
- l Dry air intake Ø 50 mm
- M Safety overflow 80 x 25 mm RJ45 Ethernet port

Dimensions and weights

Dimensions including packaging		
Width x Height x Depth	1410 x 1615	x 1170 mm
Weight		
Empty weight without options* / a	accessories	267 kg
Weight of packaging		45 kg
Safety clearances**		
Rear		50 mm
Right-hand side (disappearing do	or pushed back)	160 mm
Left (see installation instructions)		50 mm
Top***		500 mm

* Weight of options 15 kg max.

** Required for functionality of appliance.

*** Depends on type of air ventilation system and nature of ceiling.



Loading

Electrical supply

Loading capacity

C4 eT 12.20 EB

Max. number of food containers	
GN 1/1*	24
GN 2/1*	12
Plates max. Ø 32 cm, Ring spacing 66 mm**	74
Plates max. Ø 32 cm, Ring spacing 80 mm**	59
Maximum loading weight	
GN 1/1 / 600 x 400	
Per combi oven	120 kg
Per shelf level	15 kg
* Matching loading trolley included as standard.	

** Matching loading trolley available as an accessory.

Electrical supply

3N~ 400V 50/60Hz*	
Rated power consumption	33.7 kW
Rated current	48.7 A
Fuse rating	50 A
RCD (GFCI), single-phase frequency converter	Type A/B
Recommended conductor cross-section	5G16
3~ 230V 50/60Hz*	
Rated power consumption	33.4 kW
Rated current	84.0 A
Fuse rating	100 A
RCD (GFCI), single-phase frequency converter	Type A/B
Recommended conductor cross-section	4G35
3~ 200V 50/60Hz*	
Rated power consumption	33.4 kW
Rated current	96.6 A
Fuse rating	100 A
RCD (GFCI), single-phase frequency converter	Type A/B
Recommended conductor cross-section	4G35
3~ 400V 50/60Hz*	
Rated power consumption	33.7 kW
Rated current	48.7 A
Fuse rating	50 A
RCD (GFCI), three-phase frequency converter	Туре В
Recommended conductor cross-section	5G16

* Connection to energy optimization system included as standard.



Water

Emissions

Water connection

Water supply	
Water supply	2 x G 3/4" fixed connection, optionally including connecting pipe (min. DN13 / 1/2")
Flow pressure	150 - 600 kPa (1.5 - 6 bar)
Appliance drain	
Drain version	Open tank or channel/trough (recommended) or fixed connection
Туре	DN 50 (min. internal Ø: 46 mm)
Slope for drain pipe	min. 3.5% (2°)

Water quality

Water-supply connection A* for boiler, Water-supply connection B* for cleaning, recoil hand shower Drinking water, typically hard water General requirements General hardness** 4 - 20 °dh / 70 - 360 ppm / 7 - 35 °TH / 5 - 25 °e pH value 6.5 - 8.5 Cl⁻ (chloride) max. 60 mg/l Cl₂ (free chlorine) max. 0.2 mg/l SO₄²⁻ (sulphate) max. 150 mg/l Fe (iron) max. 0.1 mg/l SiO₂ (silicate) max. 13 mg/l NH₂Cl (monochloramine) max. 0.2 mg/l Temperature max. 40 °C min. 20 µS/cm Electrical conductivity

* See diagram of connection points, page 2.

** Despite compliance with the general hardness limits, non-hardness deposits may occur in certain cases. Measures must be coordinated with the technical service.

Water consumption

Water-supply connections A, B	
Ø Consumption for cooking**	10.5 l/h
Max. water flow rate	15 l/min

** Including water used for cooling the wastewater.

PLEASE NOTE: See diagram of connection points, page 2.

Emissions

Dissipated heat*	
Latent heat	6900 kJ/h / 1.92 kW
Sensible heat	7800 kJ/h / 2.17 kW
Waste water temperature	max. 80 °C
Noise during operation	max. 70 dBA

* The dissipated heat values were measured as per DIN 18873-1 "Methods for measuring the energy use of equipment for commercial kitchens — Part 1". The type and frequency of appliance usage are decisive for the specification of an air conditioning and ventilation system. These values can be higher than the values indicated for dissipated heat. Guide values can be found in the technical literature, e.g. in VDI 2052.

Please consult your specialized design engineer for planning an air conditioning and ventilation system.



ACCESSORIES

C4 eT 12.20 EB

(Please refer to the Accessories brochure for detailed information)

Condensation hood ConvoVent 4*

Electrical supply	
Rated voltage	1N~ 200-240V 50/60Hz
Rated power consumption	130-260 W
Rated current	1.0-1.9 A
Fuse rating	2.5 A
Dimensions excluding packaging	
Width x Height x Depth	1137 x 240 x 1285 mm
Weight excluding packaging	97 kg
Safety clearance above**	500 mm

* Condensation hoods specially designed for stacking kits are available.

** Depends on type of air ventilation system and nature of ceiling.

Condensation hood ConvoVent 4+*

Electrical supply	
Rated voltage	1N~ 200-240V 50/60Hz
Rated power consumption	130-260 W
Rated current	1.0-1.9 A
Fuse rating	2.5 A
Dimensions excluding packaging	
Width x Height x Depth	1137 x 373 x 1285 mm
Weight excluding packaging	120 kg
Safety clearance above**	500 mm

* Condensation hoods specially designed for stacking kits are available.

** Depends on type of air ventilation system and nature of ceiling.

Please observe the following points:

- This document is to be used solely for planning purposes.
- Please refer to the Installation manual for further technical data and guidance on installation and positioning.

Welbilt Deutschland GmbH Talstraße 35, 82436 Eglfing, Germany Tel: +49(0)8847 67-0 Fax: +49(0)8847 414 www.convotherm.com

