

Technical data

Modularity:	On open cabinet
Dimension (mm):	400x900x870
Total eletric power (kW):	2,2
Nr. Wells:	1
Well litres 1:	25
Well dimensions 1 (mm):	351x685x155
Electric power (V):	220-240
Ampere (A):	10
Phases:	1
Cable section (mmq):	3G1,5
Frequency (Hz):	50-60
Drain size:	1"
Net volume (m3):	0,313
Packing dimensions (mm):	480x1026x1075
Gross weight (Kg):	50,1
Gross volume (m3):	0,529

Client	Quantity Position
ROC 900	
Electric bain marie, on open	cabinet
Model: R90/40BME/A	Cod: MP01254124001
Features	
I catules	
Working top:	Made of AISI 304 stainless steel with

Knobs:

Water inflow:

a thickness of 20/10 mm

protection

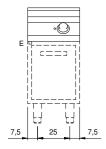
Manual input

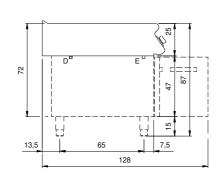
 ${\sf Made\ of\ aluminum\ with\ IPX5\ water}$

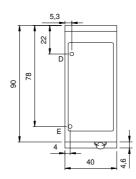
In order to constantly offer the best possible products we reserve the right to make changes on technical specifications without incurring any obligation for equipment previously or subsequently sold.



Technical draw







E: Electric power

D: Drain for water

In order to constantly offer the best possible products we reserve the right to make changes on technical specifications without incurring any obligation for equipment previously or subsequently sold.